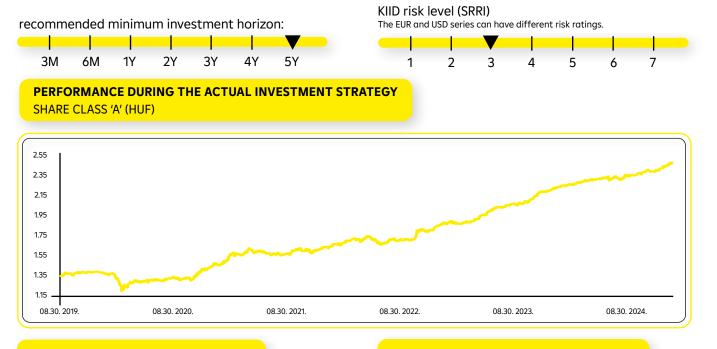


Raiffeisen Etalon Fund

With its actively managed portfolio the Fund invests in the global equity markets along a total return investment strategy. Although the fund looks for investment opportunities on the global equity markets, it is not a pure equity fund. There isn't any dedicated equity weight, the portfolio manager can decide on the equity risk taken according to the market outlook and his own expectations. If the market situation looks unfavourable, the fund can hedge its equity exposure. The fund manager complements the equity portfolio with derivative positions which reflects to his macroeconomic expectations.



INTRODUCTION OF THE FUND

share classes	"A" series	"E" series	"U" series	
Currency	HUF	EUR	USD	
investment stra- tegy inception date	31.08.2019.	18.06.2021.	18.06.2021.	
ISIN	HU0000703707	HU0000727805	HU0000727813	
price	2,459614 HUF	1,265982€	1,327589 USD	
share class net asset value	50 914 194 533 HUF	48 019 498 €	14 761 091 USD	
total net asset value	77 761 469 997 HUF			
category	total return fund			

Dávid Pekár, the fund's portfolio manager







RETURN	3 month*	6 month*	1 year	3 year	5 year	Since actually investment strategy
"A" series (HUF)	3,58%	6,41%	10,35%	13,60%	12,96%	11,19%
"E" series (EUR)	3,69%	3,87%	6,32%	7,86%	-	6,99%
"U" series (USD)	4,11%	3,85%	7,42%	9,39%	-	8,44%

DEVIATION	3 month*	6 month*	1 year	3 year	5 year	Since actually investment strategy
"A" series (HUF)	2,88%	3,11%	3,08%	4,03%	5,71%	5,62%
"E" series (EUR)	2,88%	2,91%	2,92%	4,19%	-	4,52%
"U" series (USD)	3,33%	3,25%	3,19%	4,51%	-	4,81%

*in-year figures, not annualized.

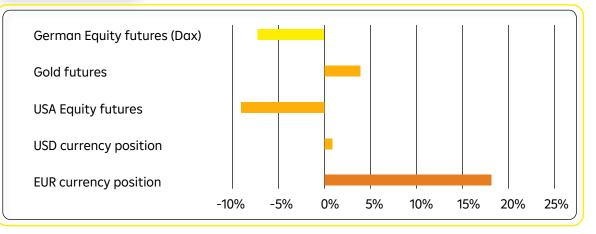
Past performance is not garantee of future performance.

TOP EQUITIES

MSCI POLAND	Poland	Equity index
СТР	Netherlands	Commercial properties
ALPHA BANK	Greece	Bank sector
EUROBANK ERGASIAS	Greece	Bank sector
VIENNA INSURANCE	Ausztria	Insurance
NATIONAL BANK OF GREECE	Greece	Bank sector
OTP	Hungary	Bank sector
PEPCO	Poland	Commerce
AUTOPARTNER	Poland	Vehicle trading
UNIBAIL	France	Commercial properties

28.02.2025.

FUTURES POSITION

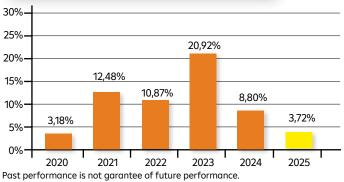


Disclaimer

The information provided in this document is only for informative purposes, it is not complete and does not count as an offer, investment or audit counselling. Raiffeisen Investment Fund Ltd. is in no way responsible for the information, fact, news, their completeness or inaccuracies, their changes occurring in the meantime, and the consequences of its usage causing any monetary and non-monetary damage.

The information, fact, news and any interpretation, explanation, observation, statement represents Raiffeisen Investment Fund Ltd.'s professional opinion at the moment of the creation of this document, it does not contain any guidance concerning future trends, any change in expectations, monetary, economical nor market conditions. Before making any investment decision, read and inform carefully about the investment policy, distributional charges and possible risks concerning the investment from the IF's Key Investor Information Document and the official Prospect, which are available at the place of distribution and on the official website of the investment fund (alapok.raiffeisen.hu). This document is considered as marketing communication according to Kbftv 4. §, (1) paragraph 55. point the manager of the funds is Raiffeisen Investment Fund Ltd., (H-EN-III-187/2015.), distributor is Raiffeisen Bank Zrt. (22/1992., member of BET - Budapest Stock Exchange).

RETURNS FOR THE LAST 5 YEARS AND THE CURRENT YEAR "A" SERIES HUF



The 2025. data is not annualized.

BOND AND EQUITY POSITIONS

<mark>15,66%</mark>	Cash
---------------------	------

4,34%	Corporate Bond guaranteed by the goverment
0,65%	Corporate Bond
1,35%	Hungarian Goverment Bond
1,84%	Foreign Government Bond
1,70%	Hungarian Equities
8,74%	Europen Equities
0,70%	Japan Equities
0,35%	USA Equities
2,39%	Polish Equities
0,77%	Swiss Equities
1,00%	Canadian Equities
0,49%	Mexican Equities
0,74%	Bitcoin
1,81%	Real estate

